
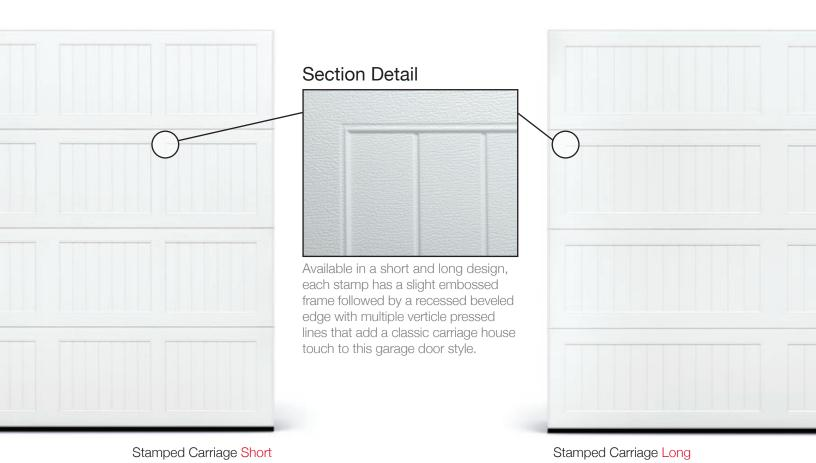


STAMPED CARRIAGE HOUSE







Stamped carriage short shown in accents woodtones cedar with optional arched madison inserts, tinted glass, and barcelona 1 hardware.

Model Comparison Chart

	GOOD	BETTER		BEST
Panel Style / Model Number ³				
Stamped Carriage Short	5250	5251	5283	5216
Stamped Carriage Long	5950	5951	5983	5916
Section Construction	2in. Thick - 1-Sided Steel	2in. Thick - 1-Sided Steel with Vinyl Back	2in. Thick - 2-Sided Steel	2in. Thick - 2-Sided Steel
Section Material	Standard / 25 ² Ga. Steel	Standard / 25 ² Ga. Steel	Medium Duty / 27 ² Ga. Steel	Heavy Duty / 27 ² Ga. Steel
Insulation Type	No Insulation	Polystyrene	Polystyrene	Polyurethane
Thermal Rating		R-7.94	R-9.65	R-16.55
Personalizing Option	s			
Colors ¹	White, Almond, Sandstone, Brown, Bronze, Gray, Desert Tan, and Black are available on all Models.			
Graphite			•	
Powder Coating ¹	188 Colors	188 Colors	188 Colors	188 Colors
Painted Woodtones ¹	•	•		
Accents Woodtones ¹			•	•
Carbon Oak			•	
Windows / Inserts	•	•	•	•
Glass	Plain, Frosted, Tinted, Obscure, Glue Chip,	and Seeded are available on all Models.		
Designer Glass			•	•

¹ Refer to your local C.H.I. Dealer for exact color and woodtones match. 2 Lower steel gauge [ga.] number indicates stronger steel. 3 Model number indicates construction, window, and panel style. 4 Long [41" x 13"] windows will be substituted in doors with windows in 18" sections.

Personalizing Options For all window and glass options see pages 14-15

Limited Lifetime Warranty

COLORS¹

Warranty



POWDER COATING¹



Our in-house powder coating provides multiple color options while providing a maintenance free, durable finish.

PAINTED WOODTONES¹



ACCENTS WOODTONES



PERSONALIZING OPTIONS Not all options shown are available with every style.

We offer a variety of personalizing options to help your home stand out in your neighborhood. After choosing your door's style and color, add glass, window designs, or hardware to dramatically change the overall look of your door and add to your home's appeal.

Raised Panel, Stamped Carriage House, and Stamped Shaker colors*




POWDER COATING*



Our in-house powder coating provides multiple color options while providing a maintenance free, durable finish.

PAINTED WOODTONES*



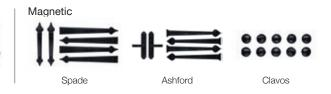
Raised Panel, Stamped Carriage House, Stamped Shaker ACCENTS WOODTONES*



Stamped Carriage House **DECORATIVE HARDWARE**









Raised Panel, Stamped Carriage House, and Stamped Shaker GLASS





*Refer to your local C.H.I. Dealer for exact color and woodtones match.


Frosted




Glue Chip

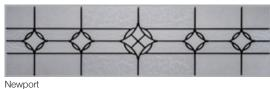


Tinted











Florence